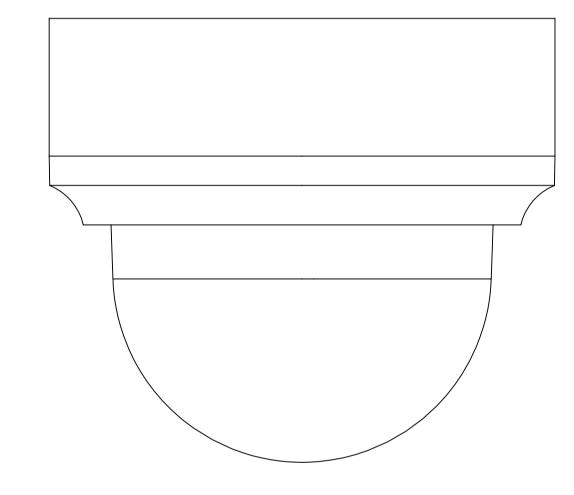
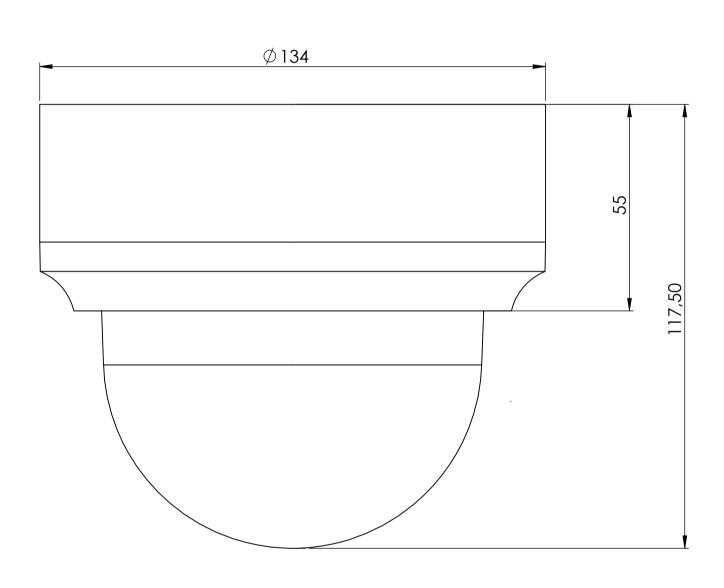
## Bottom

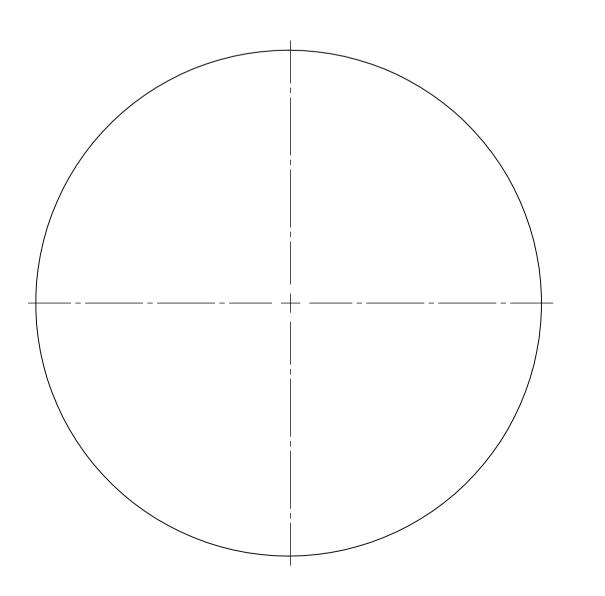
## Side



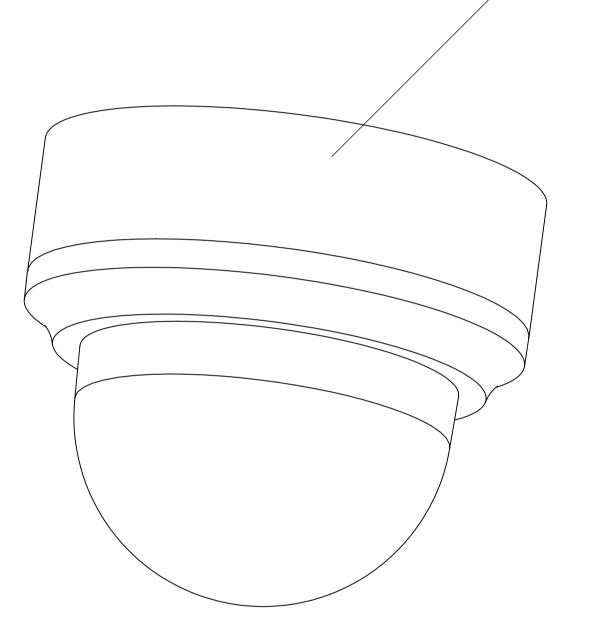
Front



## Top



## camera housing



MOBOTIX does not take responsibility for the correctness and completeness of this data and recommends to verify the design and measures with the actual product delivered. Measures on goods delivered may vary due to manufacturing tolerances and environmental temperature material impacts. Technical specifications of the enclosed data is subject to change without notice. As all Design information are subject to MOBOTIX IPR, the reproduction and distribution of this data as well as the communication of its contents is prohibited and offenders will be held liable.

We reserve all right for this technical document. It may only be used for purposes determined by us and not be reproduced nor duplicated	E(	(E)	<u>Date</u> Process 15.09.2	Name PIRos	Material	Weight	
for third paty use All dimensions are in millimeter			Control Norm CAD-	-A1   SolidWorks		Scale	1:1
			MOBOTIX				
				umanVision	20.101.877-01 Mx-VD1A-8-II	R-VA	
Des. Changes	Date Na	ame			Replacement		Sheet 1 of 1